

MBR2150

General Description

The MBR2150 is a high voltage dual Schottky rectifier suited for switch mode power supplies and other power converters. This device is intended for use in medium voltage operation, and particularly, in high frequency circuits where low switching losses and low noise are required.

The MBR2150 is available in standard DO-214AC and DO-15 packages.

Main Product Characteristics

$I_{F(AV)}$	2A
V_{RRM}	150V
$T_{J}(MAX)$	150°C
$V_F(MAX)$ (I_F =2A, T_C =125°C)	0.67V

Features

- Low Forward Voltage: 0.67V at 125°C
- High Surge Capacity
- Operating Junction Temperature: 150°C
- Guard-ring for Stress Protection
- Lead Free Packages Available

Mechanical Characteristics

- Case: Epoxy, Molded
- Epoxy Meets UL 94V-0 @ 0.125in
- Weight (Approximately): 1.9Grams
- Finish: All External Surfaces Corrosion Resistant and Terminal
- Leads are Readily Solderable
- Lead Temperature for Soldering Purpose: 260°C Maximum for 10 Seconds

Applications

- Power Supply Output Rectification
- Power Management
- Instrumentation



Figure 1. Package Types of MBR2150



MBR2150

Pin Configuration

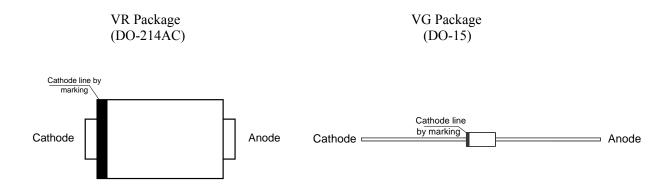
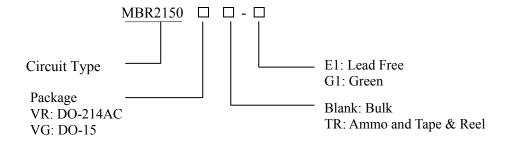


Figure 2. Pin Configuration of MBR2150 (Top View)

Ordering Information



	Part N	Mark	Packing			
Package	Lead Free	Green	Lead Free	Green	Type	
DO-214AC	MBR2150VRTR-E1	MBR2150VRTR-G1	2150VE	2150VR	Tape & Reel	
DO 15	MBR2150VG-E1	MBR2150VG-G1	2150VG	2150GG	Bulk	
DO-15	MBR2150VGTR-E1	MBR2150VGTR-G1	2150VG	2150GG	Ammo	

BCD Semiconductor's Pb-free products, as designated with "E1" suffix in the part number, are RoHS compliant. Products with "G1" suffix are available in green packages.



MBR2150

Absolute Maximum Ratings (Note 1)

Parameter	Symbol	Value	Unit
Peak Repetitive Reverse Voltage	V_{RRM}		
Working Peak Reverse Voltage	V_{RWM}	150	V
DC Blocking Voltage	V_R		
Average Rectified Forward Current (Rated V _R , T _C =TBD)	$I_{F(AV)}$	2	A
Non Repetitive Peak Surge Current (Surge Applied at Rated Load Conditions Half Wave, Single Phase, 60Hz)	I_{FSM}	75	A
Operating Junction Temperature Range (Note 2)	T_{J}	-65 to 150	°C
Storage Temperature Range	T_{STG}	-65 to 150	°C
Voltage Rate of Change (Rated V _R)	dv/dt	10000	V/µs
ESD (Machine Model=C)		400	V
ESD (Human Body Model=3B)		8000	V

Note 1: Stresses greater than those listed under "Absolute Maximum Ratings" may cause permanent damage to the device. These are stress ratings only, and functional operation of the device at these or any other conditions beyond those indicated under "Recommended Operating Conditions" is not implied. Exposure to "Absolute Maximum Ratings" for extended periods may affect device reliability.

Note 2: The heat generated must be less than the thermal conductivity from Junction-to-Ambient: $dP_D/dT_J < 1/\theta_{JA}$.

Recommended Operating Conditions

Parameter	Symbol	Condition		Value	Unit
Maximum Thermal Resistance	$ heta_{ m JL}$	Junction to Lead	DO-214AC	- 23	°C/W
			DO-15		
	θ_{JA}	Junction to Ambient	DO-214AC	90	
			DO-15	80	



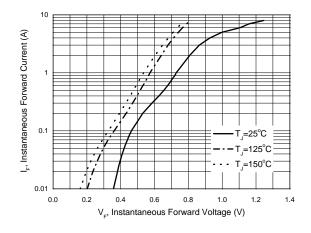
MBR2150

Electrical Characteristics

Parameter	Symbol	Conditions	Value	Unit
Maximum Instantaneous Forward Voltage Drop (Note 3)	V (MAY)	I _F =2A, T _C =25°C	0.85	V
Voltage Drop (Note 3)	$V_F(MAX)$	I _F =2A, T _C =125°C	0.67	V
Maximum Instantaneous Reverse Current (Note 3)	I _R (MAX)	Rated DC Voltage, T _C =25°C	0.1	mA
		Rated DC Voltage, $T_C=125$ °C	2.0	

Note 3: Pulse Test: Pulse Width=300µs, Duty Cycle≤2.0%.

Typical Performance Characteristics



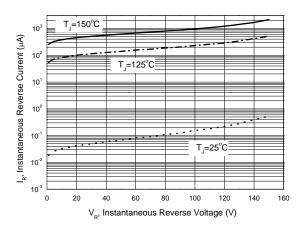


Figure 4. Typical Forward Characteristics

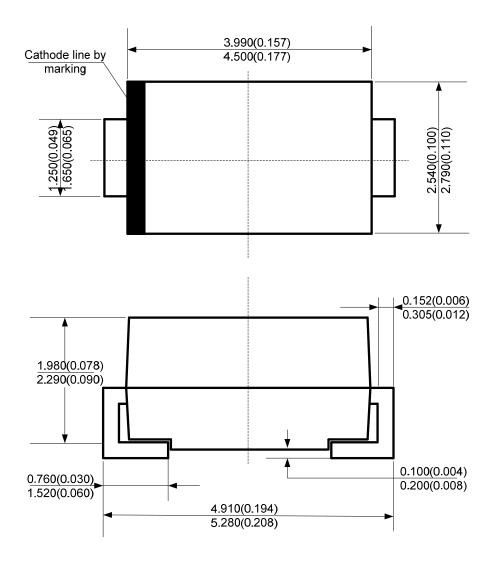
Figure 5. Typical Reverse Characteristics



MBR2150

Mechanical Dimensions

DO-214AC Unit: mm(inch)

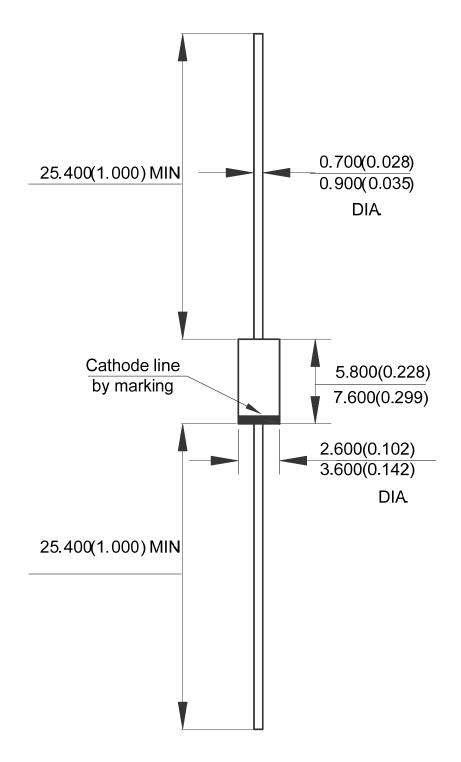




MBR2150

Mechanical Dimensions (Continued)

DO-15 Unit: mm(inch)







BCD Semiconductor Manufacturing Limited

http://www.bcdsemi.com

IMPORTANT NOTICE

BCD Semiconductor Manufacturing Limited reserves the right to make changes without further notice to any products or specifications herein. BCD Semiconductor Manufacturing Limited does not assume any responsibility for use of any its products for any particular purpose, nor does BCD Semiconductor Manufacturing Limited assume any liability arising out of the application or use of any its products or circuits. BCD Semiconductor Manufacturing Limited does not convey any license under its patent rights or other rights nor the rights of others.

MAIN SITE

- Headquarters

BCD Semiconductor Manufacturing Limited

No. 1600, Zi Xing Road, Shanghai ZiZhu Science-based Industrial Park, 200241, China Tel: +86-21-24162266, Fax: +86-21-24162277

REGIONAL SALES OFFICE

Shenzhen Office

Shanghai SIM-BCD Semiconductor Manufacturing Co., Ltd., Shenzhen Office Unit A Room 1203, Skyworth Bldg., Gaoxin Ave.1.S., Nanshan District, Shenzhen,

China Tel: +86-755-8826 7951 Fax: +86-755-8826 7865

- Wafer Fab

Shanghai SIM-BCD Semiconductor Manufacturing Co., Ltd. 800 Yi Shan Road, Shanghai 200233, China Tel: +86-21-6485 1491, Fax: +86-21-5450 0008

Taiwan Office

BCD Semiconductor (Taiwan) Company Limited 4F, 298-1, Rui Guang Road, Nei-Hu District, Taipei,

Taiwan Tel: +886-2-2656 2808 Fax: +886-2-2656 2806

USA Office BCD Semiconductor Corp. 30920 Huntwood Ave. Hayward, CA 94544, USA Tel: +1-510-324-2988 Fax: +1-510-324-2788