

**AicroSt** 

## Series 171 MicroStrips Single Row Strips with Solder Cups 171-001



171-001-7PS-P1CL

#### Single Row Solder Cup MicroStrips

These .050" pitch single row solder cup microstrips accept #26 to #30 gage wire with standard contacts and up to size #24 wire with "large bore" contacts. Contacts are factory-installed and potted. Available with 1 to 30 contacts. Optional stainless steel latching mechanism prevents de-mating. Guide pins provide circuit polarization. Contacts are twistpin type and are gold-plated. Housing is molded LCP thermoplastic. Suitable for high-reliability applications where long-term resistance to fretting corrosion is a necessity. 3 A., 600 Vac, -55C to +150C.

How To Order Solder Cup Microstrips										
Series	Number of Cavities	Contact Gender and Solder Cup Size	Optional Guide Pin	Optional Latch	Optional Mounting Holes					
171-001 Single Row MicroStrip, .050" Contact Spacing, Solder Cup Contacts	-1 to -30 Total number of cavities including guide pins,latches and mounting holes. The number of cavities equals the number of electrical circuits plus 1 cavity for each guide pin and latch, plus 6 cavities for the mounting hole option.	PS Pin Contacts, Size #26 Solder Cup NS Pin Contacts, Size #24 Solder Cup SS Socket Contacts, Size #26 Solder Cup Socket Contacts, Size #24 Solder Cup	Omit For No Guide Pin -P1 Guide Pin in Cav. #1 -PB Guide Pin at Both Ends -P(X) Replace (X) with guide pin location. P3 shown below:	Omit For No Latch Center Latch EL Latch at Both Ends	Omit For No Mounting Holes MH Mounting Holes The three cavities on each end are filled with epoxy. Two .062" (1.57mm) holes are cross- drilled to allow for attachment to a mounting surface.					
171-001	- 7	PS	- P1	CL						

© 2011 Glenair, Inc.

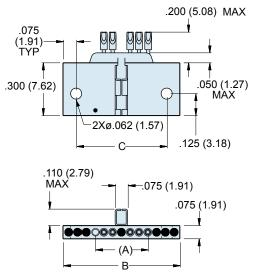
U.S. CAGE Code 06324

Printed in U.S.A.

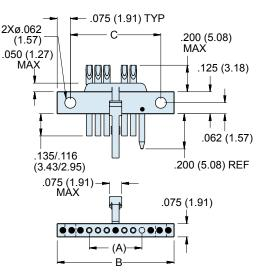
## Series 171 MicroStrips Single Row Solder Cup Strips 171-001

# Micro-D Micro-D MicroStrips

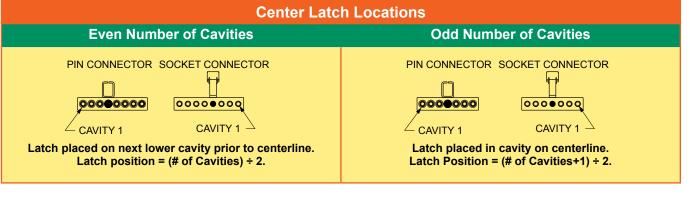
**PIN CONNECTOR** 



#### SOCKET CONNECTOR



Dimensions													
# of	(A)		B Max.		С		# of	(A)		B Max.		C	
Cavities	In.	mm.	In.	mm.	In.	mm.	Cavities	In.	mm.	In.	mm.	In.	mm.
1	-	-	.085	2.16	N/A	N/A	16	.750	19.05	.835	21.21	.650	16.51
2	.050	1.27	.135	3.43	N/A	N/A	17	.800	20.32	.885	22.48	.700	17.78
3	.100	2.54	.185	4.70	N/A	N/A	18	.850	21.59	.935	23.75	.750	19.05
4	.150	3.81	.235	5.97	N/A	N/A	19	.900	22.86	.985	25.02	.800	20.32
5	.200	5.08	.285	7.24	N/A	N/A	20	.950	24.13	1.035	26.29	.850	21.59
6	.250	6.35	.335	8.51	N/A	N/A	21	1.000	25.40	1.085	27.56	.900	22.86
7	.300	7.62	.385	9.78	.200	5.08	22	1.050	26.67	1.135	28.83	.950	24.13
8	.350	8.89	.435	11.05	.250	6.35	23	1.100	27.94	1.185	30.10	1.000	25.4
9	.400	10.16	.485	12.32	.300	7.62	24	1.150	29.21	1.235	31.37	1.050	26.67
10	.450	11.43	.535	13.59	.350	8.89	25	1.200	30.48	1.285	32.64	1.100	27.94
11	.500	12.70	.585	14.86	.400	10.16	26	1.250	31.75	1.335	33.91	1.150	29.21
12	.550	13.97	.635	16.13	.450	11.43	27	1.300	33.02	1.385	35.18	1.200	30.48
13	.600	15.24	.685	17.40	.500	12.7	28	1.350	34.29	1.435	36.45	1.250	31.75
14	.650	16.51	.735	18.67	.550	13.97	29	1.400	35.56	1.485	37.72	1.300	33.02
15	.700	17.78	.785	19.94	.600	15.24	30	1.450	36.83	1.535	38.99	1.350	34.29



© 2011 Glenair, Inc.

U.S. CAGE Code 06324

 GLENAIR, INC. • 1211 AIR WAY • GLENDALE, CA 91201-2497 • 818-247-6000 • FAX 818-500-9912

 www.glenair.com
 Q-5

 E-Mail: sales@glenair.com