

Miniature Quartz Crystals

Ceramic, SMD

Technical Data NKS6 Series





Description

The NKS6 Series incorporate a sub-miniature AT-cut strip crystal resonator housed in a 3.5x6 mm ceramic package. These compact crystals are ideal for surface mounting in densely-populated PCB applications.

Applications & Features

- Tight tolerance & stability
- Rugged construction and excellent mechanical shock resistance
- Extremely compact SMD package
- Seam sealed, grounded metal lid
- Ideally suited for disc drives, PCMCIA, PCs and hand-held electronic products
- Available on tape & reel; 12mm tape, 1000pcs per reel

Common Frequencies (MHz)

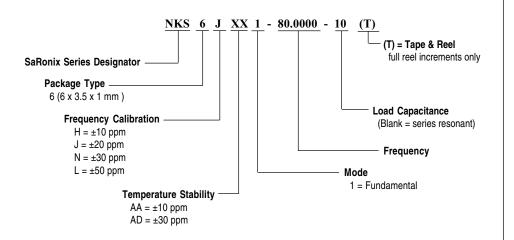
12.800000 13.000000 13.824000 14.400000 16.384000 19.200000 19.680000 20.945000 21.250000 21.390000

Frequency Range: 12 MHz to 50 MHz (Fundamental) Temperature Range: Operating: -20 to +70°C Storage: -40 to +85°C **Temperature Tolerance:** ±10, ±30ppm, tighter availabe, contact SaRonix Characteristics @ 25°C ±3°C: Frequency Tolerance: ± 10 , ± 20 , ± 30 , ± 50 ppm Load Capacitance: 10 to 32pF or Series Resonance Effective Series Resistance: 50Ω max Standard Drive Level: $10\mu W$ Shunt Capacitance: 5pF max Aging: ±2ppm max per year Mechanical: ±5ppm max after 3 drops from 75cm onto a hard wooden board Shock: Solderability: MIL-STD-883, Method 2003 Vibration: ±5ppm max sine vibration 10~55Hz, sweep period 1-2 minutes, amplitude 1.5mm, 3 mutually perpendicular planes each 1 hour. Solvent Resistance: MIL-STD-202, Method 215 Resistance to Soldering Heat: MIL-STD 202, Method 210, Condition I or J **Environmental:** Gross Leak Test: MIL-STD-883, Method 1014, Condition C Fine Leak Test: MIL-STD-883, Method 1014, Condition A2 Thermal Shock: MIL-STD-883, Method 1011, Condition A

MIL-STD-883, Method 1004

Part Numbering Guide

Moisture Resistance:



DS-192 REV B

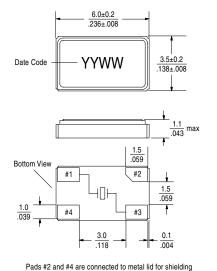


Miniature Quartz Crystal

Ceramic, SMD

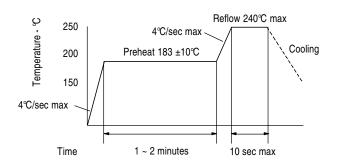
Technical Data NKS6 Series

Package Details

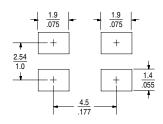


to minimize EMI Scale: None (Dimensions in $\frac{mm}{\text{inches}}$)

Solder Reflow Guide



Recommended Land Pattern



All specifications are subject to change without notice.

DS-192 REV B