



2.0x1.25mm SMD CHIP LED LAMP

PRELIMINARY SPEC

Features

- 2.0X1.25mm SMT LED,0.5mm MAX.THICKNESS.
- LOW POWER CONSUMPTION.
- WIDE VIEWING ANGLE.
- IDEAL FOR BACKLIGHT AND INDICATOR.
- VARIOUS COLORS AND LENS TYPES AVAILABLE.
- PACKAGE: 2000PCS/REEL.
- MOISTURE SENSITIVITY LEVEL : LEVEL 3.
- Rohs Compliant.

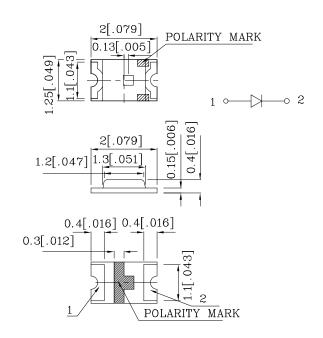




Notes:

- 1. All dimensions are in millimeters (inches).
- 2. Tolerance is $\pm 0.1(0.004")$ unless otherwise noted.
- 3. Specifications are subject to change without notice.

Absolute Maximum Ratings (Ta=25°C)		MDK (InGaAlP)	Unit
Reverse Voltage	$V_{\rm R}$	5	V
Forward Current	IF	30	mA
Forward Current (Peak) 1/10 Duty Cycle 0.1ms Pulse Width	ifs	185	mA
Power Dissipation	Рт	75	mW
Operating Temperature	TA	-40 ~ +85	°C
Storage Temperature	Tstg	-40 ~ +85	C



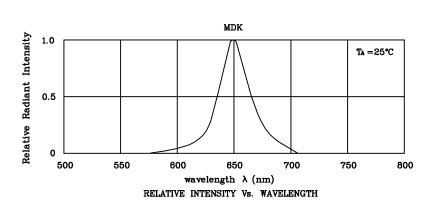
Operating Characteristic (TA=25°C)	MDK (InGaAlP)	Unit	
Forward Voltage (Typ.) (IF=20mA)	1.95	V	
Forward Voltage (Max.) (IF=20mA)	$V_{\rm F}$	2.5	V
Reverse Current (Max.) (VR=5V)	IR	10	uA
Wavelength of Peak Emission (Typ.) (IF=20mA)	λΡ	650	nm
Wavelength of Dominant Emission (Typ.) (IF=20mA)	λ D	635	nm
Spectral Line Full Width At Half-Maximum (Typ.) (IF=20mA)	Δλ	28	nm
Capacitance (Typ.) (VF=0V, f=1MHz)	C	35	pF

Part Number	Emitting Color	Emitting Material	Lens-color	Luminous Intensity (IF=20mA) mcd		Wavelength nm λ P	Viewing Angle 2 θ 1/2
				min.	typ.		
ZMDK54W-4	Red	InGaAlP	Water Clear	50	148	650	110°
Published Date :	FEB 25,2008	Drawin	g No :SDSA4447	V3	Che	cked : B.L.LIU	P.1/4

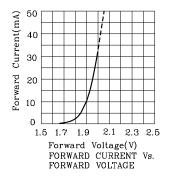


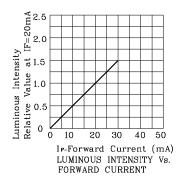


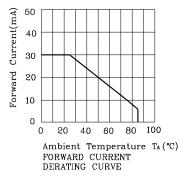
2.0x1.25mm SMD CHIP LED LAMP

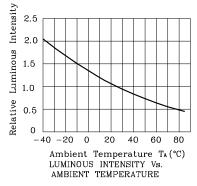


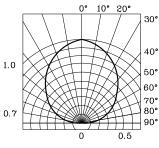
❖ MDK









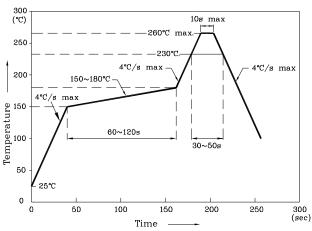


SPATIAL DISTRIBUTION



2.0x1.25mm SMD CHIP LED LAMP

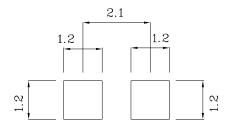
Reflow Soldering Profile For Lead-free SMT Process.

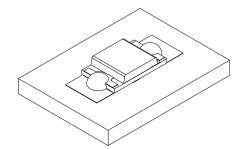


- Notes:
- $1.\,\mathrm{Maximum}$ soldering temperature should not exceed 260°C.
- 2.Recommended reflow temperature: 145°c-260°C.
- 3.Do not put stress to the epoxy resin during high temperatures conditions.

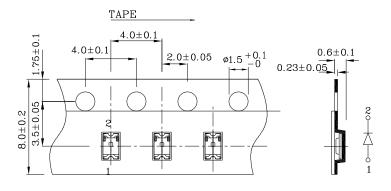
♦ Recommended Soldering Pattern (Units: mm; Tolerance: ± 0.1)

❖ The device has a single mounting surface. The device must be mounted according to the specifications.





❖ Tape Specification (Units:mm)



Remarks:

If special sorting is required (e.g. binning based on forward voltage, Luminous intensity / luminous flux, or wavelength), the typical accuracy of the sorting process is as follows:

- 1. Wavelength: +/-1nm
- 2. Luminous Intensity / Luminous Flux: +/-15%
- 3. Forward Voltage: +/-0.1V

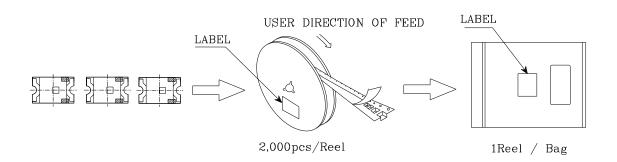
Note: Accuracy may depend on the sorting parameters.

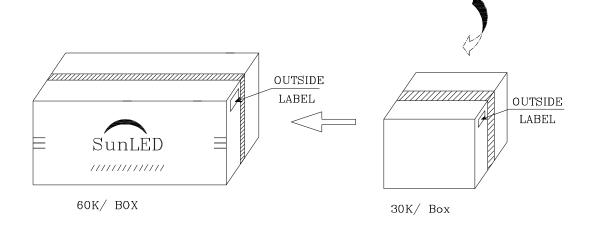


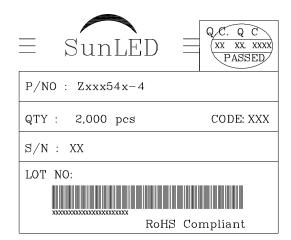
2.0x1.25mm SMD CHIP LED LAMP

PACKING & LABEL SPECIFICATIONS

ZMDK54W-4







 $Published\ Date: FEB\ 25,2008 \qquad \qquad Drawing\ No\ :SDSA4447 \qquad \qquad V3 \qquad \qquad Checked: B.L.LIU \qquad P.4/4$