

3~phase

DBI 15

Preliminary Data

Features

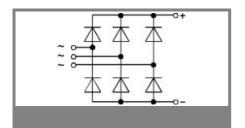
- In-line isolated metal case with wired connectors
- Blocking voltage to 1600V
- High surge current
- Easy mounting
- UL recognized, file no. E 63 532

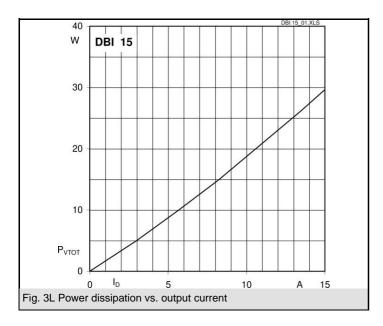
Typical Applications

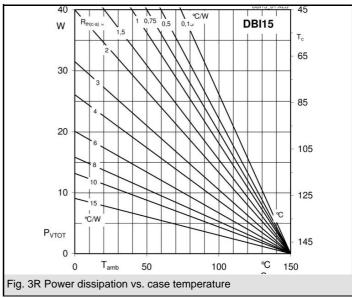
- Three phase rectifier for power supplies
- Input rectifier for variable frequency drives
- Rectifier for DC motor field supplies
- Battery charger
- Recommended snubber network: RC: 50Ω , $0.1\mu F$

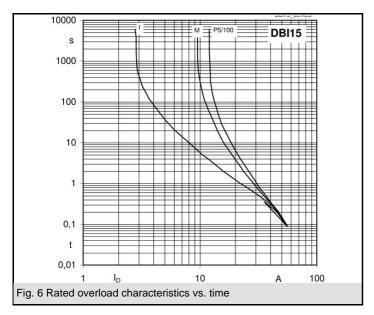
V_{RSM}, V_{RRM}	V _{VRMS}	I _D = 15 A (T _A = 50 °C)	C _{max}	R_{min}
V	V	Types	μF	Ω
200	60	DBI 15/02	18000	0,15
400	125	DBI 15/04	8700	0,3
600	185	DBI 15/06	6000	0,5
800	250	DBI 15/08	4300	0,7
1000	310	DBI 15/10	3500	0,85
1200	380	DBI 15/12	2800	1

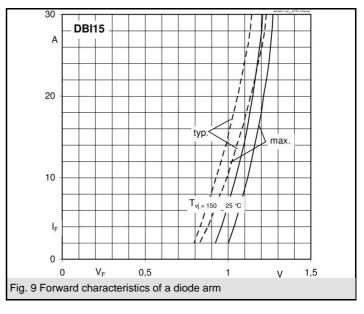
Symbol	Conditions	Values	Units
I _D	T _a = 50 °C, isolated	3,5	Α
	T _a = 50 °C, P1A/120	15	Α
I _{DCL}	T _a = 50 °C, isolated	3,5	Α
	T _a = 50 °C, P1A/120	15	Α
	$T_a = {^{\circ}C},$		Α
I _{FSM}	T _{vj} = 25 °C, 10 ms	250	Α
	T _{vj} = 150 °C, 10 ms	215	Α
i²t	T _{vj} = 25 °C, 8,3 10 ms	310	A²s
	T _{vj} = 150 °C, 8,3 10 ms	230	A²s
V _F	T _{vi} = 25°C, I _F = 7,5 A	max. 1,1	V
V _(TO)	$T_{vi} = 150^{\circ}C$	max. 0,9	V
r _T	$T_{vi} = 150^{\circ}C$	max. 12	mΩ
I _{RD}	$T_{vj}^{3} = 25^{\circ}C, V_{RD} = V_{RRM} = 1600 \text{ V}$	300	μΑ
	$T_{vi} = {^{\circ}C}, V_{RD} = V_{RRM} \ge V$		μA
I_{RD}	$T_{vj} = 150$ °C, $V_{RD} = V_{RRM} = 1600 \text{ V}$	5	mA
	$T_{vj}^{s} = {^{\circ}C}, V_{RD} = V_{RRM} \ge V$		mA
t _{rr}	$T_{vj} = 25^{\circ}C$	10	μs
f_G		2000	Hz
R _{th(j-a)}	isolated	8	K/W
	chassis	5,1	K/W
R _{th(j-c)}	total	4,1	K/W
R _{th(c-s)}	total	0,15	K/W
T _{vi}		-50+125	°C
T _{stg}		-50+150	°C
V _{isol}	a.c. 5060Hz;r.m.s.;1s/1min	3000/2500	V~
M _s	to heatsink	2±10%	Nm
Mt			Nm
a			m/s²
w		35	g
Fu		40	Α
Case			



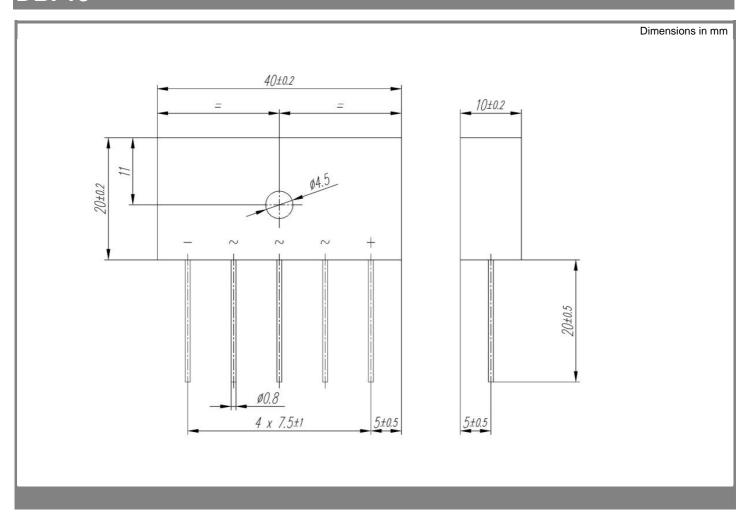








DBI 15



This technical information specifies semiconductor devices but promises no characteristics. No warranty or guarantee expressed or implied is made regarding delivery, performance or suitability.