

1N4942 THRU 1N4948

VOLTAGE RANGE 200 TO 1000 VOLTS CURRENT 1.0 AMPERE

FEATURES

- Plastic package has Underwriters Laboratory
- Flammability Classification 94V-0 High switching capability
- Low leakage
- * Low forward voltage drop
- * High current capability
- * Glass passivated junction
- * High surge current capability

MECHANICAL DATA

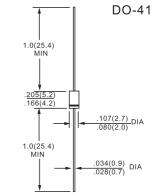
Case: JEDEC DO-41 molded plastic

Terminals: Plated axial leads, solderable per MIL-STD-750,

Method 2026

Polarity: Color band denotes cathode end

Mounting Position: Any Weight: 0.35 gram



Dimensions in inches and (millimeters)

MAXIMUM RATINGS AND ELECTRICAL CHARACTERISTICS

Ratings at 25°C ambient temperature unless otherwise specified. Single phase, half wave, 60 Hz, resistive or inductive load.

For capacitive load, derate current by 20%.

MAXIMUM RATINGS (At TA = 25°C unless otherwise noted)

RATINGS	SYMBOL	1N4942	1N4944	1N4946	1N4947	1N4948	UNITS
Maximum Recurrent Peak Reverse Voltage	VRRM	200	400	600	800	1000	Volts
Maximum RMS Voltage	VRMS	140	280	420	560	700	Volts
Maximum DC Blocking Voltage	VDC	200	400	600	800	1000	Volts
Maximum Average Forward Rectified Current at TA = 75°C	lo		Amps				
Peak Forward Surge Current 8.3 ms single half sine-wave superimposed on rated load (JEDEC method)	IFSM		Amps				
Typical Junction Capacitance (Note 2)	Cı		pF				
Operating and Storage Temperature Range	TJ, TSTG		°C				

ELECTRICAL CHARACTERISTICS (At TA = 25°C unless otherwise noted)

CHARACTERISTICS	SYMBOL	1N4942	1N4944	1N4946	1N4947	1N4948	UNITS
Maximum Instantaneous Forward Voltage at 1.0A DC	VF		Volts				
Maximum DC Reverse Current at Rated DC Blocking Voltage TA = 25°C	5.0						uAmps
Maximum Full Load Reverse Current Full Cycle Average, .375" (9.5mm) lead length at TL = 55°C	lR		uAmps				
Maximum Reverse Recovery Time (Note 1)	trr	1:	50	2:	50	500	nSec

NOTES: 1. Test Conditions: IF = 0.5A, IR = -1.0A, IRR = -0.25A

2. Measured at 1 MHz and applied reverse voltage of 4.0 volts



1N4942 THRU 1N4948

VOLTAGE RANGE 200 TO 1000 VOLTS CURRENT 1.0 AMPERE

RATING AND CHARACTERISTIC CURVES (1N4942 THRU 1N4948)

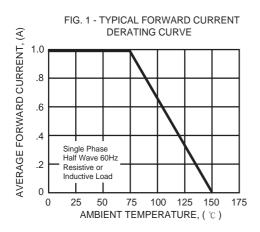
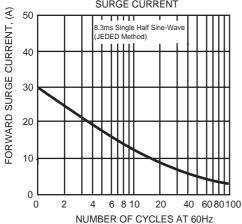


FIG. 2 - MAXIMUM NON-REPETITIVE FORWARD SURGE CURRENT



INSTANTANEOUS FORWARD CURRENT, (A) FORWARD CHARACTERISTICS 10 1.0 Pulse Width=300uS

FIG. 2 - TYPICAL INSTANTANEOUS

FIG. 4 - TYPICAL REVERSE CHARACTERISTICS

1.0

INSTANTANEOUS FORWARD VOLTAGE, (V)

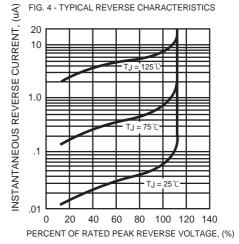


FIG. 5 - TYPICAL JUNCTION CAPACITANCE

